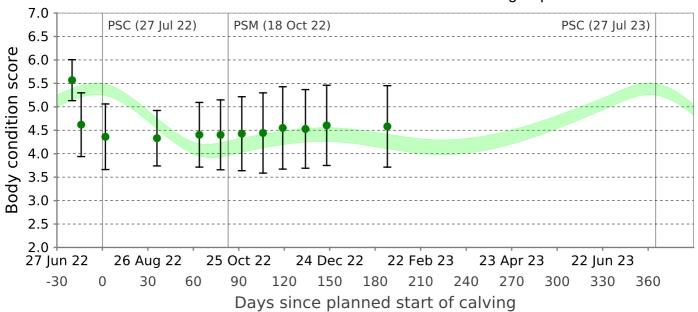


Animal group: 31.1.23 BCS herd

Planned start of Calving: 27 Jul 22

Denominator is limited to the scored cows within the group.



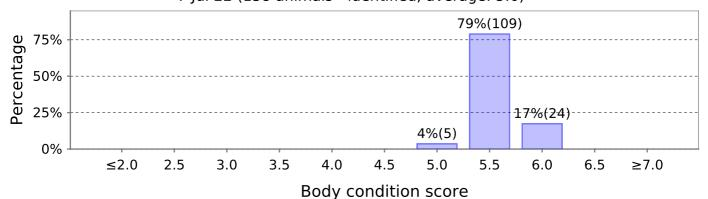
Optimal herd average (including heifers).



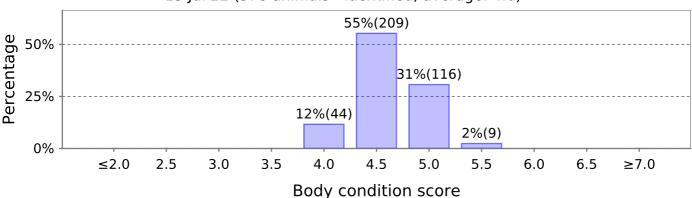




7 Jul 22 (138 animals - identified, average: 5.6)

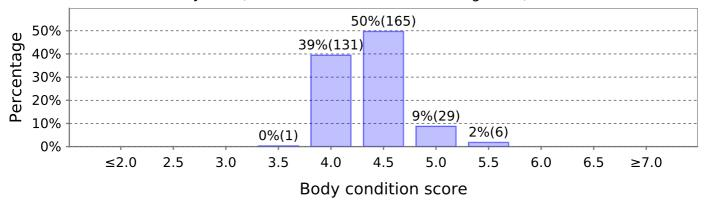


13 Jul 22 (378 animals - identified, average: 4.6)

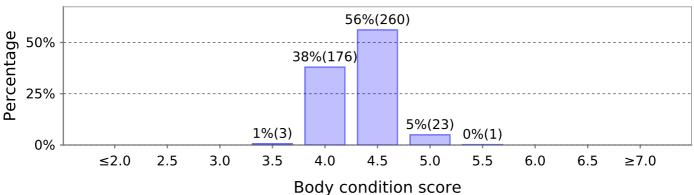




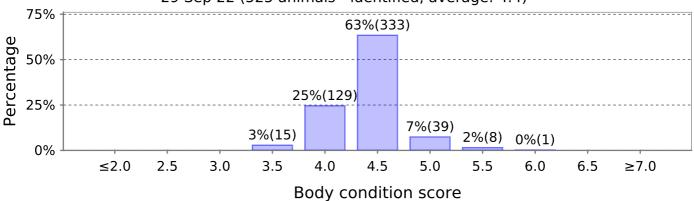
29 Jul 22 (332 animals - identified, average: 4.4)



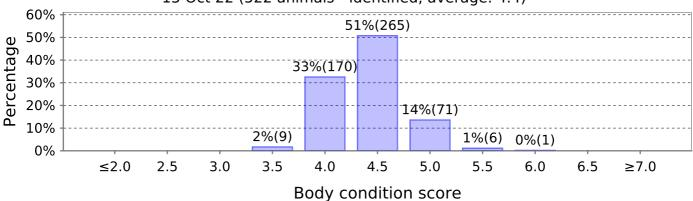
1 Sep 22 (463 animals - identified, average: 4.3)



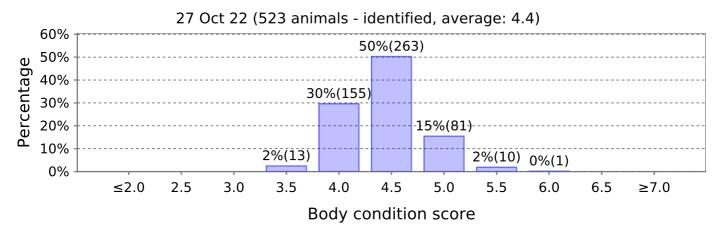
29 Sep 22 (525 animals - identified, average: 4.4)



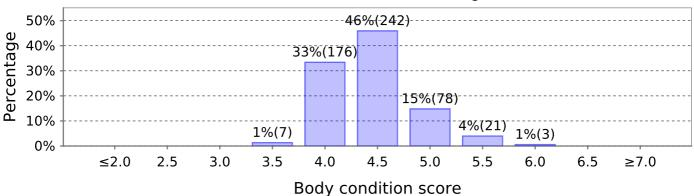
13 Oct 22 (522 animals - identified, average: 4.4)



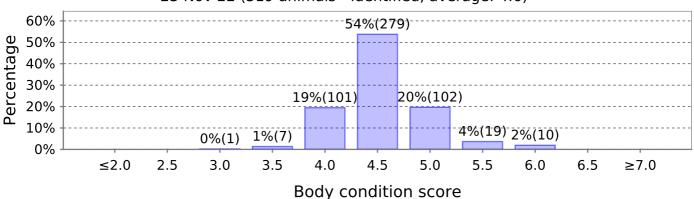




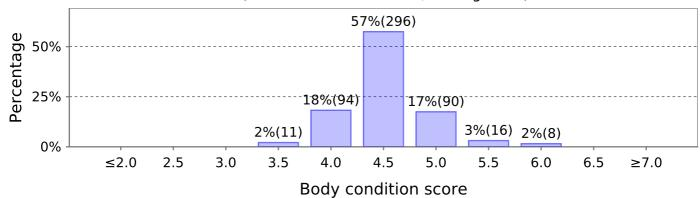
10 Nov 22 (527 animals - identified, average: 4.4)



23 Nov 22 (519 animals - identified, average: 4.6)

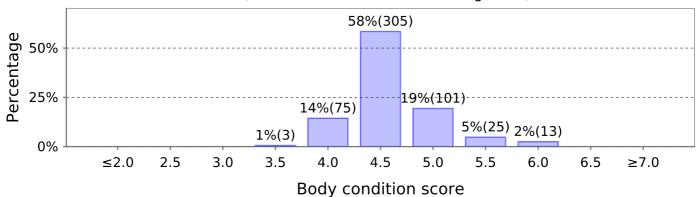


8 Dec 22 (515 animals - identified, average: 4.5)





22 Dec 22 (522 animals - identified, average: 4.6)



31 Jan 23 (528 animals - identified, average: 4.6)

