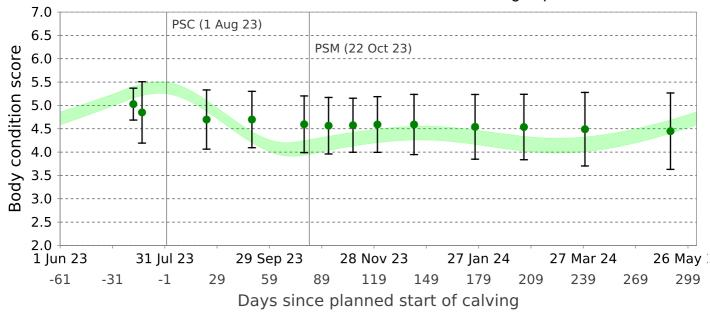


Animal group: Numbered (Tagged) Animals

Planned start of Calving: 1 Aug 23

Denominator is limited to the scored cows within the group.



Optimal herd average (including heifers).

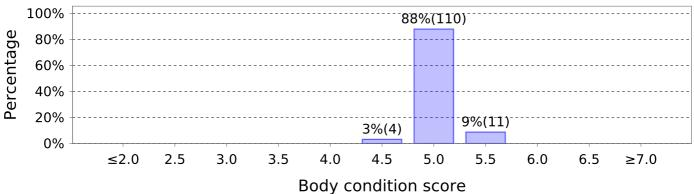
95% of animals lie within this range



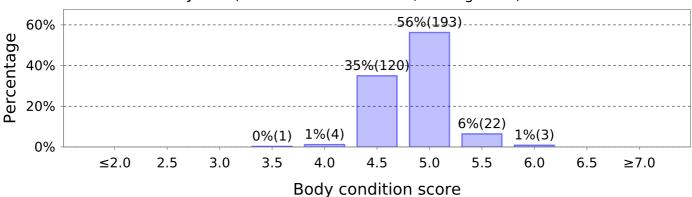


Report Date: 16 May 24

13 Jul 23 (125 animals - identified, average: 5.0)

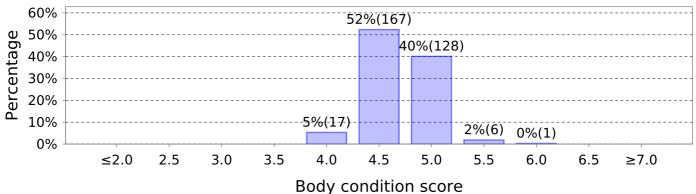


18 Jul 23 (343 animals - identified, average: 4.8)

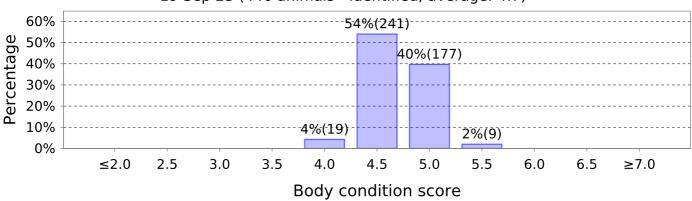




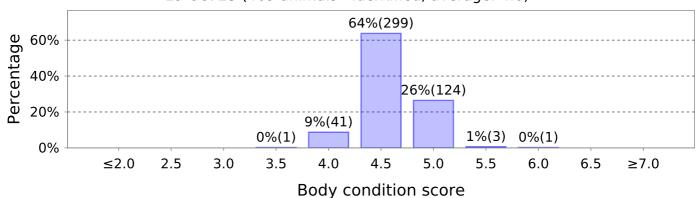
24 Aug 23 (319 animals - identified, average: 4.7)



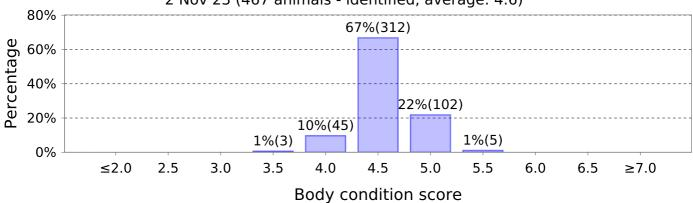
19 Sep 23 (446 animals - identified, average: 4.7)



19 Oct 23 (469 animals - identified, average: 4.6)

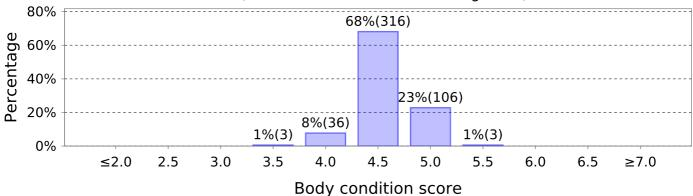


2 Nov 23 (467 animals - identified, average: 4.6)

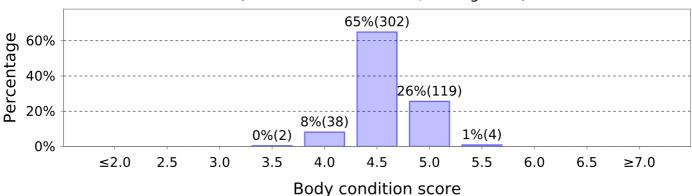




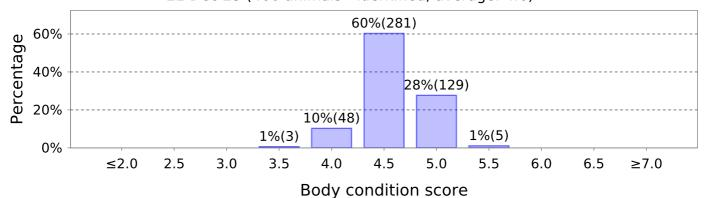
16 Nov 23 (464 animals - identified, average: 4.6)



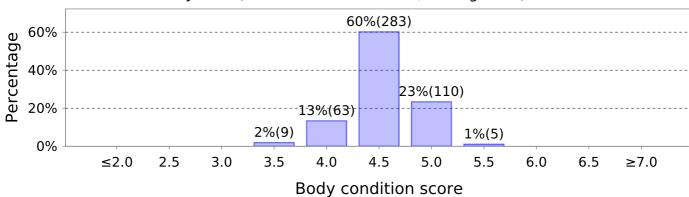
30 Nov 23 (465 animals - identified, average: 4.6)



21 Dec 23 (466 animals - identified, average: 4.6)

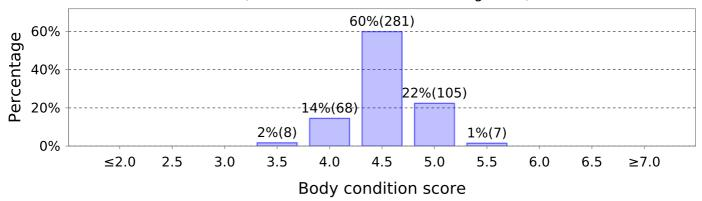


25 Jan 24 (470 animals - identified, average: 4.5)

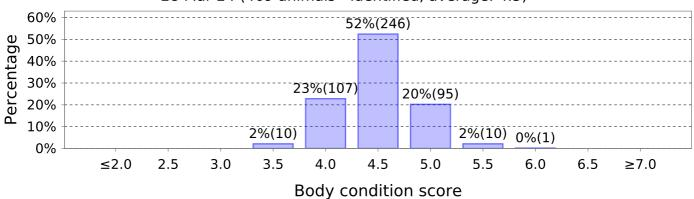




22 Feb 24 (469 animals - identified, average: 4.5)



28 Mar 24 (469 animals - identified, average: 4.5)



16 May 24 (454 animals - identified, average: 4.4)

