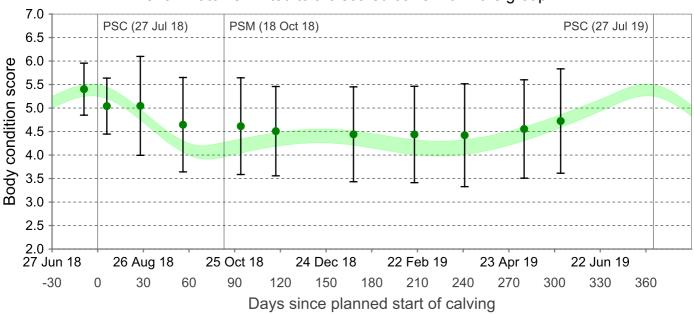
#### Report Date: 27 May 19

### **Body Condition Score**

Animal group: Cows in Milk

Planned start of Calving: 27 Jul 18

Denominator is limited to the scored cows within the group.



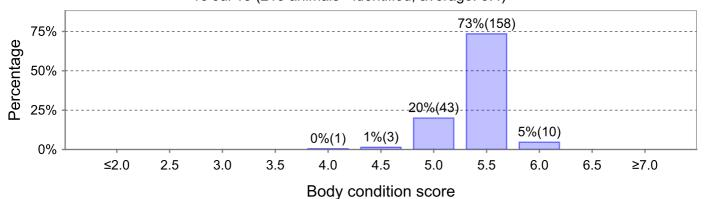
Optimal herd average (including heifers).



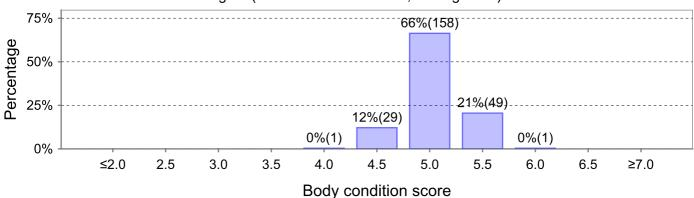




18 Jul 18 (215 animals - identified, average: 5.4)



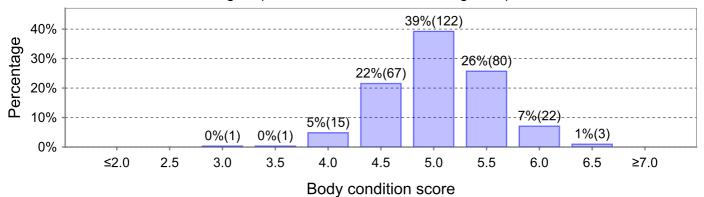
2 Aug 18 (238 animals - identified, average: 5.0)



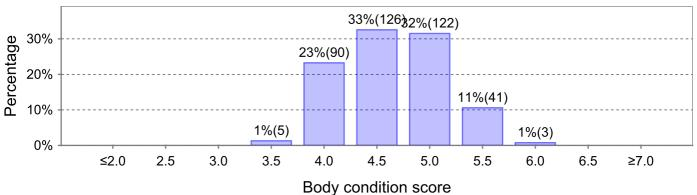


## **Body Condition Score**

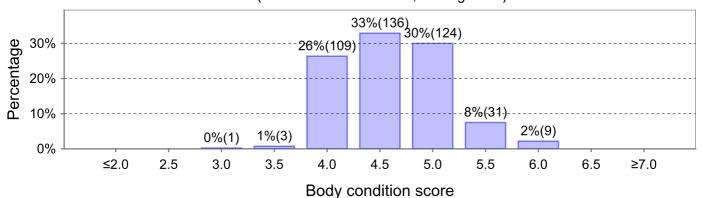
24 Aug 18 (311 animals - identified, average: 5.0)



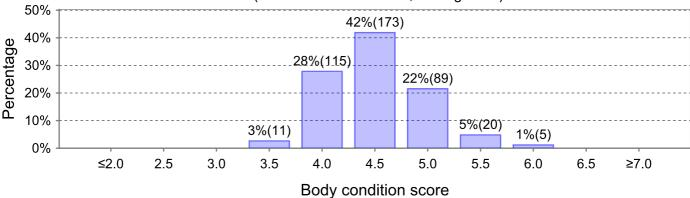
21 Sep 18 (387 animals - identified, average: 4.6)



29 Oct 18 (413 animals - identified, average: 4.6)



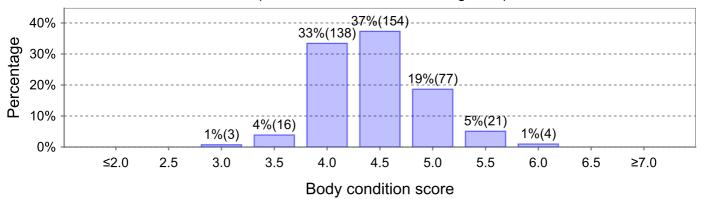
21 Nov 18 (413 animals - identified, average: 4.5)



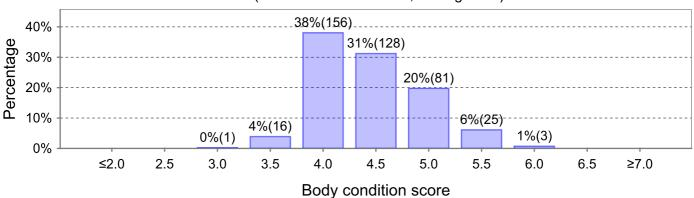


## **Body Condition Score**

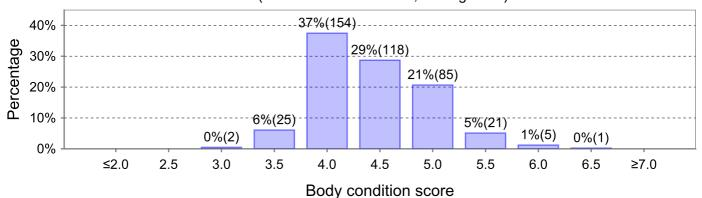
11 Jan 19 (413 animals - identified, average: 4.4)



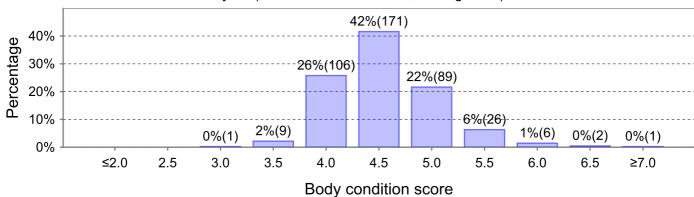
20 Feb 19 (410 animals - identified, average: 4.4)

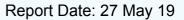


25 Mar 19 (411 animals - identified, average: 4.4)



3 May 19 (411 animals - identified, average: 4.6)







# **Body Condition Score**

27 May 19 (404 animals - identified, average: 4.7)

